# **Psychologists** in San Diego-Chula Vista-Carlsbad, CA

**... Emsi** Occupation Overview **Psychologists in San Diego-Chula Vista-Carlsbad, CA** 

### Contents

Vhat is Emsi Data?	1
Report Parameters	2
xecutive Summary	3
obs	
Compensation	
ob Posting Activity	
Demographics	
Occupational Programs	3

### What is Emsi Data?

Emsi data is a hybrid dataset derived from official government sources such as the US Census Bureau, Bureau of Economic Analysis, and Bureau of Labor Statistics. Leveraging the unique strengths of each source, our data modeling team creates an authoritative dataset that captures more than 99% of all workers in the United States. This core offering is then enriched with data from online social profiles, resumés, and job postings to give you a complete view of the workforce.

Emsi data is frequently cited in major publications such as The Atlantic, Forbes, Harvard Business Review, The New York Times, The Wall Street Journal, and USA Today.

*"Atlantic* **Forbes** 

Harvard **Business**  Ehe New Hork Eimes





### **Report Parameters**

#### 1 Occupation

19-3030 Psychologists

#### 1 MSA

41740 San Diego-Chula Vista-Carlsbad, CA

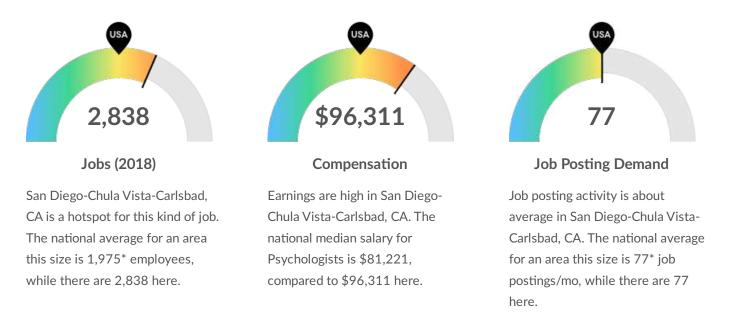
#### **Class of Worker**

QCEW Employees, Non-QCEW Employees, and Self-Employed

The information in this report pertains to the chosen occupation and geographical area.

### **Executive Summary**

#### Average Job Posting Demand Over a Deep Supply of Regional Jobs

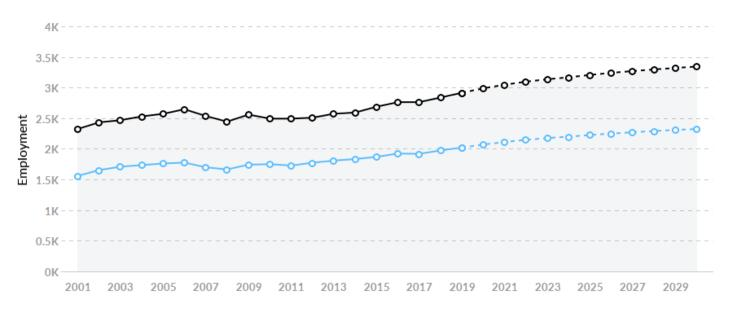


\*National average values are derived by taking the national value for Psychologists and scaling it down to account for the difference in overall workforce size between the nation and San Diego-Chula Vista-Carlsbad, CA. In other words, the values represent the national average adjusted for region size.

### Jobs

#### **Regional Employment Is Higher Than the National Average**

An average area of this size typically has 1,975<sup>\*</sup> jobs, while there are 2,838 here. This higher than average supply of jobs may make it easier for workers in this field to find employment in your area.



Region	2018 Jobs	2028 Jobs	Change	% Change
<ul> <li>San Diego-Chula</li> <li>Vista-Carlsbad, CA</li> </ul>	2,838	3,296	458	16.2%
<ul> <li>National Average</li> </ul>	1,975	2,291	316	16.0%

\*National average values are derived by taking the national value for Psychologists and scaling it down to account for the difference in overall workforce size between the nation and San Diego-Chula Vista-Carlsbad, CA. In other words, the values represent the national average adjusted for region size.

#### **Regional Breakdown**

County	2018 Jobs
San Diego County, CA	2,838

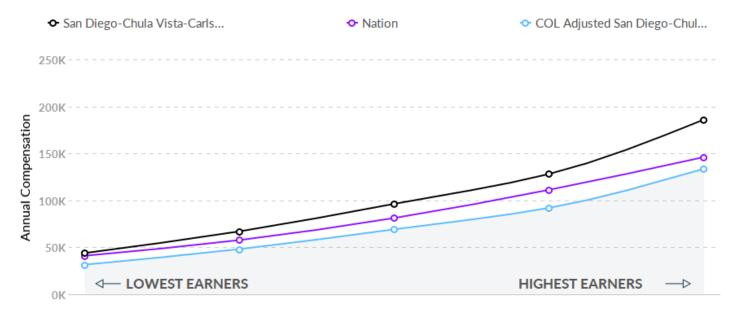
#### Most Jobs are Found in the Offices of Other Health Practitioners Industry Sector



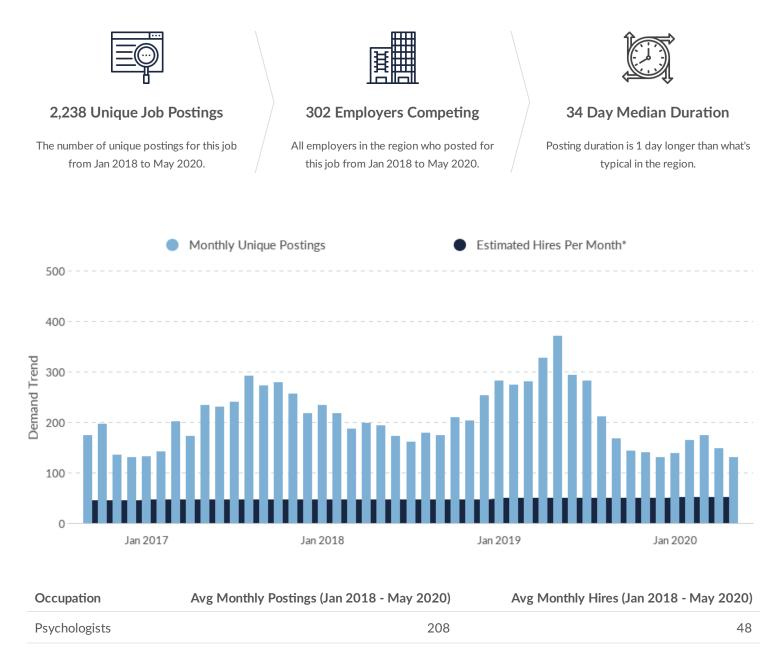
### Compensation

#### **Regional Compensation Is 19% Higher Than National Compensation**

For Psychologists, the 2018 median wage in San Diego-Chula Vista-Carlsbad, CA is \$96,311, while the national median wage is \$81,221.



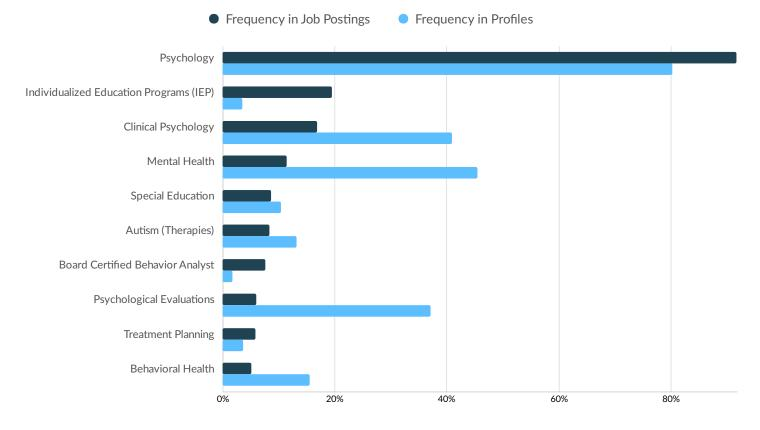
### Job Posting Activity



\*A hire is reported by the Quarterly Workforce Indicators when an individual's Social Security Number appears on a company's payroll and was not there the quarter before. Emsi hires are calculated using a combination of Emsi jobs data, information on separation rates from the Bureau of Labor Statistics (BLS), and industry-based hires data from the Census Bureau.

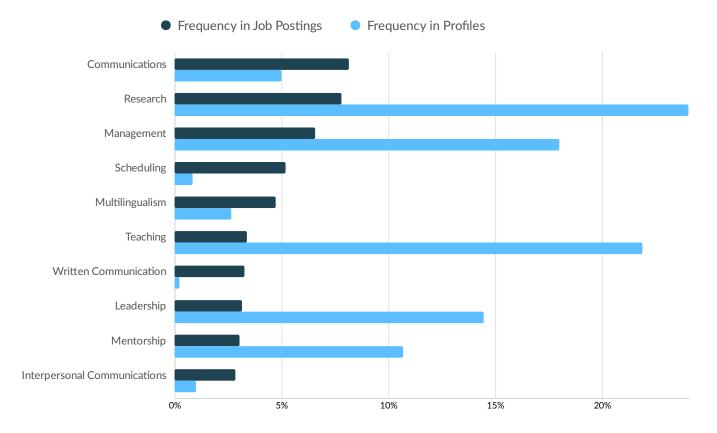
Top Companies	Unique Postings	Top Job Titles	Unique Postings
Sunbelt Staffing, LLC	485	Psychologists (Life, Physical, and	1,641
Soliant Health, Inc	345	Psychologists (Community and S	92
Procare Therapy , Inc.	138	Behavior Analysts	61
Stepping Stones Group Hom	46	Physical Therapists	39
Insync Consulting Services LLC	36	Applied Behavior Analysis (ABA	28
Maxim Healthcare Services, Inc.	36	Clinical Supervisors (Community	22
Rady Children's Hospital-San Di	34	School Nurses	19
United States Department of th	32	Behavioral Intake Counselors	18
Sharp Healthcare	29	Chemists	12
Kbr, Inc.	27	Research Analysts (Life, Physica	12

### **Top Hard Skills**



Skills	Postings	% of Total Postings	Profiles	% of Total Profiles
Psychology	2,995	92%	1,429	80%
Individualized Education Programs (IEP)	638	20%	62	3%
Clinical Psychology	551	17%	728	41%
Mental Health	374	11%	808	45%
Special Education	285	9%	186	10%
Autism (Therapies)	273	8%	234	13%
Board Certified Behavior Analyst	247	8%	32	2%
Psychological Evaluations	197	6%	660	37%
Treatment Planning	191	6%	65	4%
Behavioral Health	166	5%	276	16%

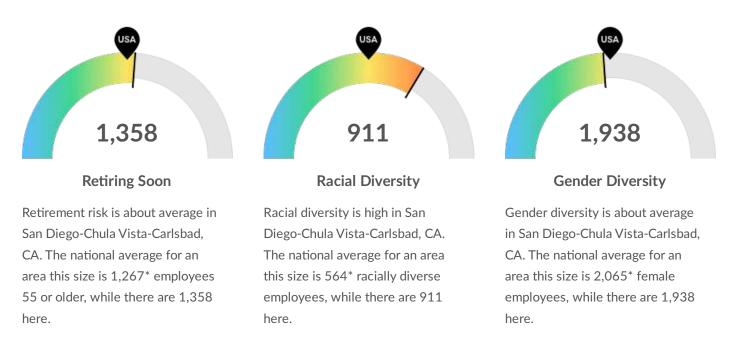
### **Top Common Skills**



Skills	Postings	% of Total Postings	Profiles	% of Total Profiles
Communications	266	8%	89	5%
Research	254	8%	427	24%
Management	215	7%	320	18%
Scheduling	169	5%	15	1%
Multilingualism	154	5%	47	3%
Teaching	110	3%	389	22%
Written Communication	107	3%	4	0%
Leadership	103	3%	257	14%
Mentorship	99	3%	190	11%
Interpersonal Communications	93	3%	18	1%

### Demographics

#### Retirement Risk Is About Average, While Overall Diversity Is High



\*National average values are derived by taking the national value for Psychologists and scaling it down to account for the difference in overall workforce size between the nation and San Diego-Chula Vista-Carlsbad, CA. In other words, the values represent the national average adjusted for region size.

#### **Occupation Age Breakdown**

	% of Jobs	Jobs
• 14-18	0.0%	0
• 19-24	0.9%	26
• 25-34	17.3%	504
• 35-44	18.3%	534
<b>4</b> 5-54	16.9%	494
55-64	21.5%	627
65+	25.1%	731

#### **Occupation Race/Ethnicity Breakdown**

	% of Jobs	Jobs
• White	68.7%	2,004
Hispanic or Latino	16.0%	468
• Asian	9.2%	267
Black or African American	3.3%	95
Two or More Races	2.6%	76
American Indian or Alaska Native	0.1%	3
Native Hawaiian or Other Pacific Islander	0.1%	2

#### **Occupation Gender Breakdown**

	% of Jobs	Jobs
<ul> <li>Males</li> </ul>	33.5%	977
Females	66.5%	1,938

### **Occupational Programs**



**18 Programs** 

Of the programs that can train for this job, 18 have produced completions in the last 5 years.



#### 4,874 Completions (2018)

The completions from all regional institutions for all degree types.



#### 278 Openings (2018)

The average number of openings for an occupation in the region is 288.

CIP Code	Top Programs	Completions (2018)
42.0101	Psychology, General	3,171
42.2801	Clinical Psychology	378
30.1701	Behavioral Sciences	376
42.2814	Applied Behavior Analysis	347
42.2803	Counseling Psychology	183
42.2805	School Psychology	122
42.2812	Forensic Psychology	55 I
42.2707	Social Psychology	49
42.2899	Clinical, Counseling and Applied Psychology, Other	46
42.2709	Psychopharmacology	38

Top Schools	Completions (2018)
Ashford University	1,191
National University	709
San Diego State University	616
Alliant International University-San Diego	488
University of California-San Diego	424
California State University-San Marcos	298
Northcentral University	258
Southwestern College	141
San Diego Mesa College	129
University of San Diego	128

## Appendix A - Data Sources and Calculations

#### **Location Quotient**

Location quotient (LQ) is a way of quantifying how concentrated a particular industry, cluster, occupation, or demographic group is in a region as compared to the nation. It can reveal what makes a particular region unique in comparison to the national average.

#### **Occupation Data**

Emsi occupation employment data are based on final Emsi industry data and final Emsi staffing patterns. Wage estimates are based on Occupational Employment Statistics (QCEW and Non-QCEW Employees classes of worker) and the American Community Survey (Self-Employed and Extended Proprietors). Occupational wage estimates also affected by county-level Emsi earnings by industry.

#### **Staffing Patterns Data**

The staffing pattern data in this report are compiled from several sources using a specialized process. For QCEW and Non-QCEW Employees classes of worker, sources include Occupational Employment Statistics, the National Industry-Occupation Employment Matrix, and the American Community Survey. For the Self-Employed and Extended Proprietors classes of worker, the primary source is the American Community Survey, with a small amount of information from Occupational Employment Statistics.

#### **Cost of Living Data**

Emsi cost of living data is based on the Cost of Living Index published quarterly by the Council for Community and Economic Research (C2ER).

#### **Emsi Job Postings**

Job postings are collected from various sources and processed/enriched to provide information such as standardized company name, occupation, skills, and geography.

#### **Institution Data**

The institution data in this report is taken directly from the national IPEDS database published by the U.S. Department of Education's National Center for Education Statistics.