Fine Artists, Including Painters, Sculptors, and Illustrators in San Diego-Chula Vista-Carlsbad, CA



Fine Artists, Including Painters, Sculptors, and Illustrators (SOC 27-1013):

Create original artwork using any of a wide variety of media and techniques.

Sample of Reported Job Titles:

Portrait Artist Stained Glass Artist Painter Muralist Illustrator Artist

Sculptor

Ice Carver

Fine Artist

Blacksmith

Related O*NET Occupation:

Fine Artists, Including Painters, Sculptors, and Illustrators (27-1013.00)



Contents

What is Emsi Data?	1
Report Parameters	2
Executive Summary	3
Jobs	4
Compensation	6
Job Posting Activity	7
Demographics	1
Occupational Programs	4



What is Emsi Data?

Emsi data is a hybrid dataset derived from official government sources such as the US Census Bureau, Bureau of Economic Analysis, and Bureau of Labor Statistics. Leveraging the unique strengths of each source, our data modeling team creates an authoritative dataset that captures more than 99% of all workers in the United States. This core offering is then enriched with data from online social profiles, resumés, and job postings to give you a complete view of the workforce.

Emsi data is frequently cited in major publications such as The Atlantic, Forbes, Harvard Business Review, The New York Times, The Wall Street Journal, and USA Today.



The New Hork





Report Parameters

1 Occupation

27-1013 Fine Artists, Including Painters, Sculptors, and Illustr...

1 MSA

41740 San Diego-Chula Vista-Carlsbad, CA

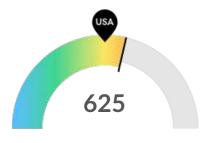
Class of Worker

QCEW Employees, Non-QCEW Employees, and Self-Employed

The information in this report pertains to the chosen occupation and geographical area.

Executive Summary

Aggressive Job Posting Demand Over a Deep Supply of Regional Jobs



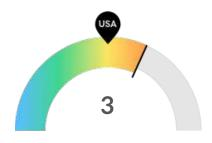
Jobs (2018)

San Diego-Chula Vista-Carlsbad, CA is a hotspot for this kind of job. The national average for an area this size is 509* employees, while there are 625 here.



Compensation

Earnings are about average in San Diego-Chula Vista-Carlsbad, CA. The national median salary for Fine Artists, Including Painters, Sculptors, and Illustrators is \$23,421, compared to \$26,190 here.



Job Posting Demand

Job posting activity is high in San Diego-Chula Vista-Carlsbad, CA. The national average for an area this size is 2* job postings/mo, while there are 3 here.

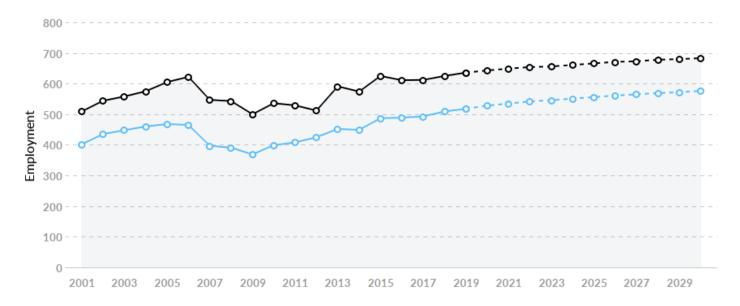
^{*}National average values are derived by taking the national value for Fine Artists, Including Painters, Sculptors, and Illustrators and scaling it down to account for the difference in overall workforce size between the nation and San Diego-Chula Vista-Carlsbad, CA. In other words, the values represent the national average adjusted for region size.



Jobs

Regional Employment Is Higher Than the National Average

An average area of this size typically has 509* jobs, while there are 625 here. This higher than average supply of jobs may make it easier for workers in this field to find employment in your area.



Re	gion	2018 Jobs	2028 Jobs	Change	% Change
	n Diego-Chula sta-Carlsbad, CA	625	678	53	8.5%
• Na	ational Average	509	569	60	11.9%

^{*}National average values are derived by taking the national value for Fine Artists, Including Painters, Sculptors, and Illustrators and scaling it down to account for the difference in overall workforce size between the nation and San Diego-Chula Vista-Carlsbad, CA. In other words, the values represent the national average adjusted for region size.

Regional Breakdown



County	2018 Jobs
San Diego County, CA	625

Most Jobs are Found in the Independent Artists, Writers, and Performers Industry Sector



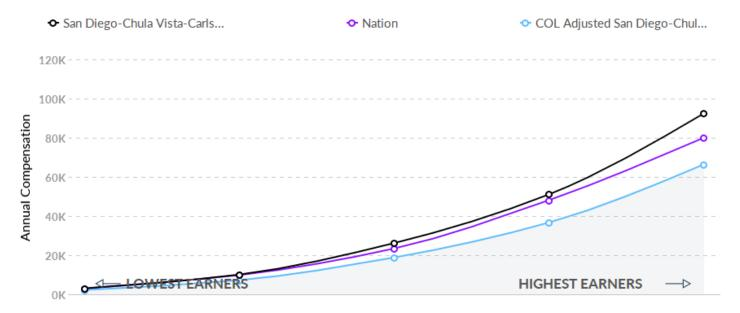
Industry	% of Occupation in Industry (2018)
Independent Artists, Writers, and Performers	48.8%
Spectator Sports	8.4%
Other Miscellaneous Manufacturing	6.7%
Other Miscellaneous Store Retailers	5.7%
Specialized Design Services	5.2%
Performing Arts Companies	5.0%
Other	20.3%



Compensation

Regional Compensation Is 12% Higher Than National Compensation

For Fine Artists, Including Painters, Sculptors, and Illustrators, the 2018 median wage in San Diego-Chula Vista-Carlsbad, CA is \$26,190, while the national median wage is \$23,421.



Job Posting Activity



79 Unique Job Postings

The number of unique postings for this job from Jan 2018 to May 2020.



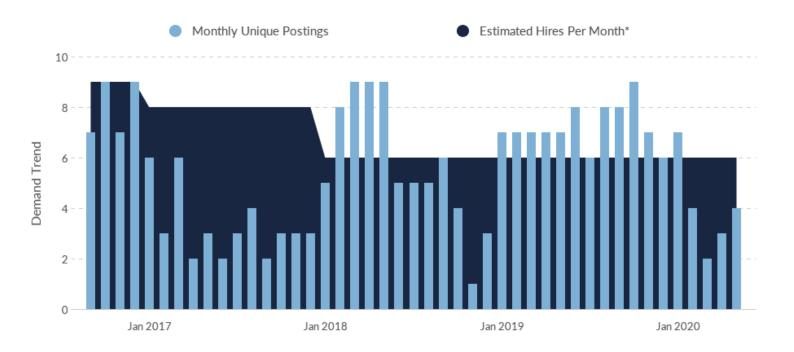
34 Employers Competing

All employers in the region who posted for this job from Jan 2018 to May 2020.



15 Day Median Duration

Posting duration is 18 days shorter than what's typical in the region.



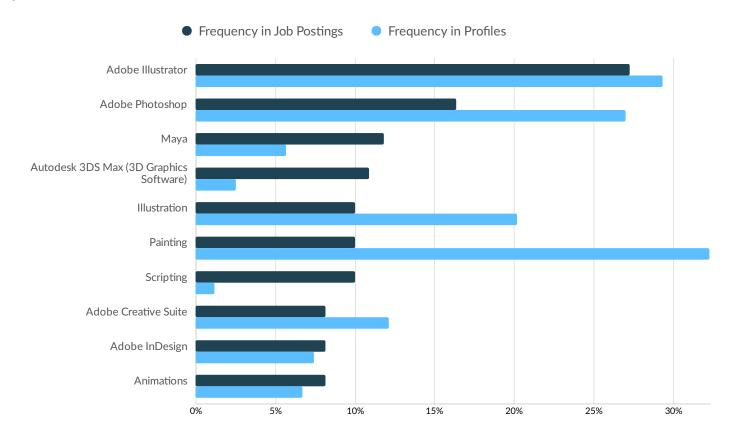
Occupation	Avg Monthly Postings (Jan 2018 - May 2020)	Avg Monthly Hires (Jan 2018 - May 2020)
Fine Artists, Including Painters, Sculptors, and Illustrators	6	6

^{*}A hire is reported by the Quarterly Workforce Indicators when an individual's Social Security Number appears on a company's payroll and was not there the quarter before. Emsi hires are calculated using a combination of Emsi jobs data, information on separation rates from the Bureau of Labor Statistics (BLS), and industry-based hires data from the Census Bureau.

Top Companies	Unique Postings	Top Job Titles	Unique Postings
Creative Circle LLC	12	Artists	28
Amazon.com, Inc.	4	Illustrators	12
Activision Blizzard, Inc.	3	Production Artists	8
Mandy Corporation	3	Graphic Artists	3
Rockstar Games, Inc.	2	Senior Technical Writers	3
T Bruno	2	Project Scientists	2
The Creative Group	2	Sculptors	2
University of California	2	Senior Inspectors	2
Virtual Vocations	2	3D Artists	1
Volt Information Sciences Inc	2	Cartoonists	1
Volt Information Sciences Inc	2	Cartoonists	1

. I Emsi Occupation Overview

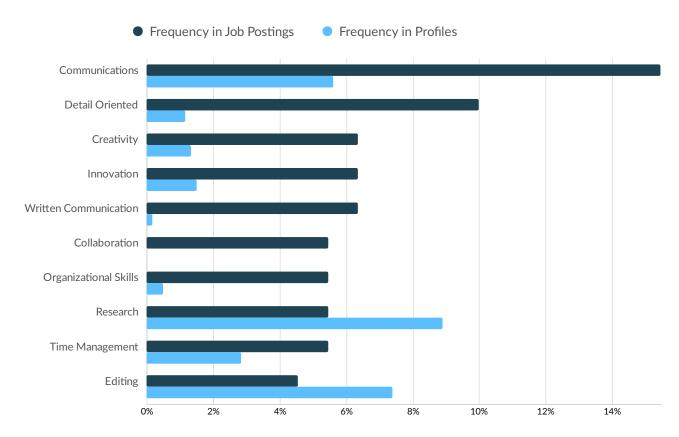
Top Hard Skills



Skills	Postings	% of Total Postings	Profiles	% of Total Profiles
Adobe Illustrator	30	27%	350	29%
Adobe Photoshop	18	16%	322	27%
Мауа	13	12%	68	6%
Autodesk 3DS Max (3D Graphics Software)	12	11%	30	3%
Illustration	11	10%	241	20%
Painting	11	10%	385	32%
Scripting	11	10%	14	1%
Adobe Creative Suite	9	8%	145	12%
Adobe InDesign	9	8%	89	7%
Animations	9	8%	80	7%

. **I** Emsi Occupation Overview

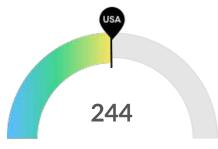
Top Common Skills



Skills	Postings	% of Total Postings	Profiles	% of Total Profiles
Communications	17	15%	67	6%
Detail Oriented	11	10%	14	1%
Creativity	7	6%	16	1%
Innovation	7	6%	18	2%
Written Communication	7	6%	2	0%
Collaboration	6	5%	0	0%
Organizational Skills	6	5%	6	1%
Research	6	5%	106	9%
Time Management	6	5%	34	3%
Editing	5	5%	88	7%

Demographics

Retirement Risk Is About Average, While Overall Diversity Is High





301

Retirement risk is about average in San Diego-Chula Vista-Carlsbad, CA. The national average for an area this size is 246* employees 55 or older, while there are 244 here.

Racial diversity is high in San Diego-Chula Vista-Carlsbad, CA. The national average for an area this size is 123* racially diverse employees, while there are 184 here.

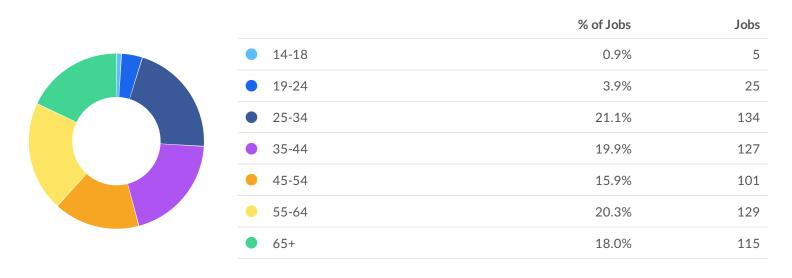
184

Gender Diversity

Gender diversity is about average in San Diego-Chula Vista-Carlsbad, CA. The national average for an area this size is 312* female employees, while there are 301 here.

*National average values are derived by taking the national value for Fine Artists, Including Painters, Sculptors, and Illustrators and scaling it down to account for the difference in overall workforce size between the nation and San Diego-Chula Vista-Carlsbad, CA. In other words, the values represent the national average adjusted for region size.

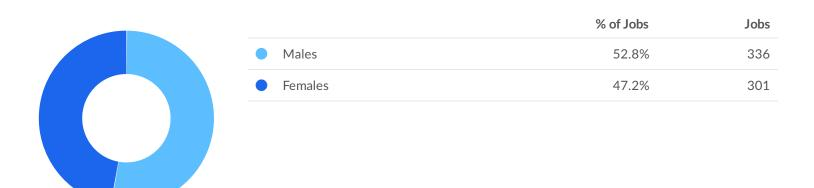
Occupation Age Breakdown



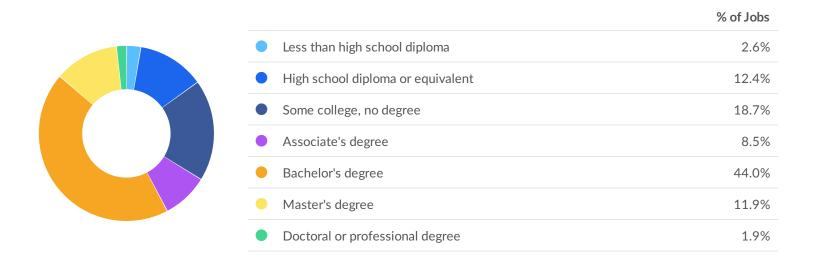
Occupation Race/Ethnicity Breakdown



Occupation Gender Breakdown



National Educational Attainment



.ıl^ı Emsi

Occupational Programs



7 Programs

Of the programs that can train for this job, 7have produced completions in the last 5 years.



652 Completions (2018)

The completions from all regional institutions for all degree types.



80 Openings (2018)

The average number of openings for an occupation in the region is 288.

CIP Code	Top Programs	Completions (2018)
50.0701	Art/Art Studies, General	339
50.0101	Visual and Performing Arts, General	198
50.0706	Intermedia/Multimedia	67
50.0702	Fine/Studio Arts, General	31
50.0705	Drawing	12
50.0711	Ceramic Arts and Ceramics	4
50.0709	Sculpture	1

Top Schools	Completions (2018)
San Diego State University	213
University of California-San Diego	138
California State University-San Marcos	52
Grossmont College	41
Platt College-San Diego	41
San Diego Mesa College	33
Southwestern College	28
Argosy University-The Art Institute of California-San Diego	26
San Diego Miramar College	23
MiraCosta College	16



Appendix A - Data Sources and Calculations

Location Quotient

Location quotient (LQ) is a way of quantifying how concentrated a particular industry, cluster, occupation, or demographic group is in a region as compared to the nation. It can reveal what makes a particular region unique in comparison to the national average.

Occupation Data

Emsi occupation employment data are based on final Emsi industry data and final Emsi staffing patterns. Wage estimates are based on Occupational Employment Statistics (QCEW and Non-QCEW Employees classes of worker) and the American Community Survey (Self-Employed and Extended Proprietors). Occupational wage estimates also affected by county-level Emsi earnings by industry.

Staffing Patterns Data

The staffing pattern data in this report are compiled from several sources using a specialized process. For QCEW and Non-QCEW Employees classes of worker, sources include Occupational Employment Statistics, the National Industry-Occupation Employment Matrix, and the American Community Survey. For the Self-Employed and Extended Proprietors classes of worker, the primary source is the American Community Survey, with a small amount of information from Occupational Employment Statistics.

Cost of Living Data

Emsi cost of living data is based on the Cost of Living Index published quarterly by the Council for Community and Economic Research (C2ER).

Emsi Job Postings

Job postings are collected from various sources and processed/enriched to provide information such as standardized company name, occupation, skills, and geography.

Institution Data

The institution data in this report is taken directly from the national IPEDS database published by the U.S. Department of Education's National Center for Education Statistics.